

BNG Bank N.V.

Key Rating Drivers

Ratings Equalised with Sovereign: BNG Bank N.V.'s ratings are equalised with those of the Netherlands (AAA/Stable). This reflects Fitch Ratings' view of an extremely high probability of support from the Dutch state in the event of stress. The Dutch's state strong propensity to support BNG Bank is mainly underpinned by the bank's policy role and its 50% state ownership.

Clear Policy Role: BNG Bank is the larger of the two Dutch policy banks. It has a clear, strategic and long-established role to provide banking services and financing to the public authorities. Fitch believes BNG Bank will continue to play a significant role in supporting state policy objectives, and that it would be difficult to transfer this role to commercial banks, given the low yield and long maturity of the assets generated by the bank's business model.

ESG Social Score: Fitch believes the bank fulfils a critical role in financing housing associations at low cost, helping the state in achieving its social policy objective of improving affordability for underserved communities in the Dutch housing market. This factor has a moderately positive impact on our assessment of a high likelihood of support from the Dutch state if needed, in conjunction with other factors.

Low Resolution Risk: BNG Bank is within the scope of the EU's Bank Recovery and Resolution Directive (BRRD) and it is subject to simplified obligations in relation to resolution planning. The preferred resolution strategy for BNG Bank, should it ever fail, is liquidation under national insolvency proceedings. In our view, this substantially reduces the risk of resolution being triggered.

Fitch believes the Single Resolution Board (SRB) would not be incentivised to take resolution action if it was clear that the Dutch state, BNG Bank's main shareholder, is willing to preemptively inject capital into the bank. We believe this is demonstrated by the clarity over the preferred course of action in the unlikely event BNG Bank fails or likely to fail, and the absence of a requirement to hold bail-in-able debt.

Pre-Emptive Support Highly Likely: Fitch believes that the state would act pre-emptively to replenish BNG Bank's capital levels, if needed, due to the dependence of the bank's business model on wholesale funding and hence investor confidence. We believe it is highly likely that support from the sovereign would be arranged in accordance with the private investor test as part of state aid considerations.

Low-Risk Operations: The low-risk nature of BNG Bank's assets, its solid risk-weighted capital ratios, the accommodative Dutch regulatory policy towards policy banks and prudent liquidity management, make it highly unlikely that it will ever require extraordinary support.

Rating Sensitivities

Sovereign Support: A downgrade of the Dutch sovereign rating would lead to a similar action on BNG Bank's ratings. Ratings are also sensitive to changes in Fitch's assumptions about the Netherlands' propensity to support the bank. A weakening in BNG Bank's policy role or a reduction in the state's ownership, which we view as highly unlikely, would result in a downgrade of BNG Bank's ratings. A deviation from its narrowly defined domestic policy role would also be rating negative.

Resolution Approach: Fitch could notch BNG Bank's ratings down from the sovereign rating if there was increased likelihood senior creditors would suffer losses under state-aid rules. Fitch would also take negative rating action if there were any changes to the resolution approach, particularly if they implied BNG Bank could be resolved with the use of the bail-in tool.

Ratings

Foreign Currency

Long-Term IDR AAA
Short-Term IDR F1+
Derivative Counterparty Rating AAA(dcr)

Government Support Rating aaa

Sovereign Risk

Long-Term Foreign- and Local- AAA Currency IDRs

Country Ceiling AAA

Outlooks

Long-Term Foreign-Currency Stable IDR
Sovereign Long-Term Foreign- Stable

and Local-Currency IDRs

Applicable Criteria

Bank Rating Criteria (November 2021)

Related Research

Fitch Affirms BNG Bank at 'AAA'; Outlook Stable (January 2022)

Fitch Affirms Netherlands at 'AAA'; Outlook Stable (April 2021)

Analysts

Andreea Playoust, CFA +33 1 44 29 91 71 andreea.playoust@fitchratings.com

Romain Levasseur +33 1 44 29 91 76 romain.levasseur@fitchratings.com



Debt Rating Classes

Rating level	Rating
Senior unsecured	AAA/F1+
Source: Fitch Ratings	

BNG Bank's senior unsecured debt is rated in line with the Long-Term Issuer Default Rating (IDR). This reflects Fitch's view that that default on senior unsecured debt equates to the default of the bank as captured by the issuer's IDR and average expected recoveries upon default. BNG Bank's short-term (ST) senior unsecured debt rating is aligned with the bank's ST IDR.

Government Support Assessment

Policy Banks: GSR Key Rating Driv	ers (KRDs)				
Typical D-SIB GSR for sovereign's rating level (assuming high propensity)	A+ to A-				
Actual country D-SIB GSR	AAA				
Government Support Rating	aaa				
Government ability to support D-SIBs					
Sovereign Rating	AAA/Stable				
Sovereign financial flexibility (for rating level)	Neutral				
Government propensity to support D-SIBs					
Resolution legislation	Negative				
Support stance	Negative				
Policy role and status					
Ownership	Equalised				
Policy Role	Equalised				
Guarantees and legal status	No Impact				
The colours indicate the weighting of each KRD in the assessm					
Higher influence Moderate influence	Lower influen				

Extremely High Probability of Support

In Fitch's view, legislative, regulatory and policy initiatives, including the implementation of the BRRD, have substantially reduced the likelihood of sovereign support for EU commercial banks in general. However, Fitch continues to factor Dutch state support into BNG Bank's ratings given the nature of BNG Bank's business, status and public ownership.

Fitch believes the Dutch state will act pre-emptively to maintain BNG Bank's viability. In addition, banks are required under the BRRD to draw up recovery plans prior to resolution. On the basis of a recovery plan, the relevant resolution authority will draw up a resolution plan. The SRB, a central body, ensures centralised management of the resolution of 'significant banks', including BNG Bank. It makes a resolvability assessment of each bank to evaluate the extent to which a bank is resolvable without public support or central bank liquidity assistance.

Resolution action requires all the following conditions to be met: the institution is failing or likely to fail; failure could not be avoided by a private solution or a supervisory action within a reasonable framework; and a resolution is necessary in the public interest to prevent insolvency. If these conditions were met, the SRB would place the entity concerned under resolution and adopt a solution scheme involving resolution measures. Where the bail-in tool is applied as part of a resolution scheme, a minimum level of losses equivalent to 8% of the total



liabilities (including own funds) must be imposed on a bank before access can be granted to a resolution fund. At this stage, if resolution has been triggered, senior unsecured creditors may have to share losses.

When the three conditions above required to trigger resolution are being considered, public shareholders of a bank may decide to protect their investment. They may do this by taking all necessary measures to restore capitalisation to ensure that the bank does not fail. We believe that, for BNG Bank, such measures would qualify as "private-sector solution". However, since the shareholders of BNG Bank are public sector entities, any recapitalisation must be compliant with EU state-aid rules.

Under the EU state-aid rules, public support does not qualify as state aid if the investments by the state in a company do not confer an advantage to the company. This would be the case when the state acts in market conditions in the same way as a private investor. This principle is commonly referred to as the "market economy operator test".

The BRRD and the SRB do not restrict shareholders' ability to carry out a capital injection under market conditions to protect their investments in a strategic, long-term and viable institution. The implementation of the BRRD into Dutch law also does not include any specific provisions on the treatment of public banks. This could suggest that the Dutch authorities are confident that the BRRD provides sufficient flexibility for public shareholders to inject funds into public banks to address any capital shortfalls.

Simplified Obligations in Relation to Resolution Planning

On 27 February 2019 the SRB announced that simplified obligations apply in the case of BNG Bank. Under simplified obligations, the preferred course of action for BNG Bank in the event that it is failing or likely to fail, and if failure cannot be avoided by a private solution, is insolvency under national law.

We believe that the adoption of a formal plan that does not involve the use of a bail-in tool reduces the likelihood that BNG Bank's senior unsecured creditors will suffer losses. This is because it reduces the risk the state will be prevented from providing support to the bank in a timely manner.

Under the Single Resolution Mechanism Regulation, when considering whether resolution is necessary in the public interest to prevent insolvency, the resolution authorities need to consider whether or not insolvency would present a threat to financial stability, among other factors. The adoption of a simplified obligations plan for BNG Bank, in our view, means that the resolution authorities do not consider the insolvency of BNG Bank to be a threat to financial stability, for example due to its specific business model and Dutch public sector focus.

As a result, we believe the resolution authorities may not be incentivised to intervene and take resolution action if it is clear that the Dutch state, in its capacity as BNG Bank's shareholder, is willing to inject capital even if this may operationally take time. Capital injection may be lengthened, for example, because it would need to go through a political approval process in the Netherlands or be approved for compliance with EU state-aid rules.



Company Summary

Public Sector Focus

BNG Bank is the larger of the two main policy banks in the Netherlands and it enjoys market shares of around 60% in lending to the public sector, around 50% in social housing and 40% in healthcare. BNG Bank has a clear mandate to provide funding at the lowest possible cost to the Dutch public sector and related entities. The bank's customer base consists almost entirely of Dutch local authorities, public sector utilities and entities involved in social housing, healthcare and educational institutions. BNG Bank also provides refinancing to banks under the Dutch export credit guarantee scheme.

The narrow lending margins that require very low cost of funding make the business economically unattractive for a commercial bank, which is BNG Bank's key competitive advantage. Moreover, the bank has strong relationships with municipalities, which are also its owners.

BNG Bank is owned by the Dutch state (50%) and by public sector related entities (50% by a combination of Dutch provinces and municipalities and a public water utility body). The bank's articles of association forbid non-public, commercial ownership and we expect the Dutch government and public entities to maintain their shareholding. Although no explicit guarantee exists between the Dutch state and BNG Bank, the government has a substantial involvement in the bank and provides a backstop guarantee to a high proportion of the bank's loans.

Clear Policy Role in the Netherlands

BNG Bank's primary objective is derived from its public mission and consists of providing financing to the public sector while keeping prices and interest rates to a low level. The bank also aims at improving social impact and has defined five sustainable development goals in its current strategic plan, which we think are closely aligned to government's social objectives.

BNG Bank seeks to maintain a substantial market share in the Dutch public-and semi-public-sector's long-term zero risk weighted financing and at least 90% of its loans need to qualify as promotional. A promotional loan is granted to promote the public policy objectives of central or regional governments in a Member State. The bank has a return on equity target set by the Ministry of Finance at 3.7% in 2021 which reflects the bank's asset mix and policy role.

Inherently Low Credit Risk

BNG Bank's very low appetite for credit risk is the result of its policy role. Most of the loans granted in 2020 and 1H21 (about 90%) were zero risk-weighted (solvency-free) having been extended either to the Dutch public-sector bodies or guaranteed by the Dutch housing guarantee fund Waarborgfonds Sociale Woningbouw or the Dutch healthcare guarantee fund Waarborgfonds voor de Zorgsector, and ultimately the Dutch state.

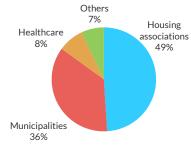
Non-guaranteed exposures are permitted if they have a social impact and if borrowers are at least 50% publicly owned, and include project financing in the areas of property energy transition and renewable energy.

The low-risk nature of BNG Bank's operations typically results into limited credit losses. The unusually high loan impairment charges (LICs) in 2019 were linked to a counterparty providing services to municipalities, which was part of the bank's non-solvency free portfolio. This incident prompted BNG Bank to review and finally to improve its credit framework on both solvency free and non-solvency free loan portfolios.

The bank does not have a trading book and has a low exposure to market risk, which is mostly in the form of interest rate and foreign exchange risk. At end-1H21, the impact on earnings from a plus-or-minus 100bp gradual parallel shift of the interest-rate curve would have been a low (minus) EUR18 million / (plus) EUR21 million. Foreign-currency risk arises from substantial funding in foreign currency, while lending is exclusively in euros. The risk is fully hedged through swaps.

Long-Term Lending by Sector

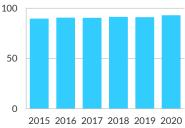
EUR86bn at end-2020



Source: Fitch Ratings, BNG Bank

Promotional Lending^a

As % of total lending



^a Granted to/guaranteed by public authorities Source: Fitch Ratings, BNG Bank

Market Sharea



^a In zero risk-weighted long-term lending to core clients Source: Fitch Ratings, BNG Bank



Summary Financials and Key Ratios

	30 Ju	ın 21	31 Dec 20	31 Dec 19	31 Dec 18	
	6 months - interim	6 months - interim	Year end	Year end	Year end	
	(USDm)	(EURm)	(EURm)	(EURm)	(EURm) Audited - unqualified	
	Reviewed - unqualified	Reviewed - unqualified	Audited - unqualified	Audited - unqualified		
Summary income statement						
Net interest and dividend income	271	228	477	435	434	
Net fees and commissions	10	8	25	30	28	
Other operating income	77	65	-13	41	117	
Total operating income	358	301	489	506	579	
Operating costs	59	50	140	119	118	
Pre-impairment operating profit	298	251	349	387	461	
Loan and other impairment charges	-8	-7	16	153	-2	
Operating profit	307	258	333	234	463	
Other non-operating items (net)	n.a.	n.a.	-1	-7	-4	
Tax	84	71	111	64	122	
Net income	222	187	221	163	337	
Other comprehensive income	-36	-30	7	-87	127	
Fitch comprehensive income	187	157	228	76	464	
Summary balance sheet						
Assets		•		•		
Gross loans	106,289	89,439	89,152	88,472	85,217	
- Of which impaired	486	409	396	290	57	
Loan loss allowances	248	209	210	193	47	
Net loans	106,041	89,230	88,942	88,279	85,170	
Interbank	151	127	120	66	82	
Derivatives	25,274	21,267	29,356	26,466	19,956	
Other securities and earning assets	22,086	18,585	19,101	18,785	30,611	
Total earning assets	153,552	129,209	137,519	133,596	135,819	
Cash and due from banks	18,673	15,713	2,312	1,272	1,587	
Other assets	17,729	14,918	20,528	14,821	103	
Total assets	189,954	159,840	160,359	149,689	137,509	
Liabilities						
Customer deposits	7,211	6,068	5,599	5,575	5,800	
Interbank and other short-term funding	28,556	24,029	19,832	12,403	8,125	
Other long-term funding	123,310	103,761	101,039	103,361	98,431	
Trading liabilities and derivatives	23,005	19,358	27,621	23,325	19,985	
Total funding and derivatives	182,082	153,216	154,091	144,664	132,341	
Other liabilities	1,857	1,563	1,171	138	177	
Preference shares and hybrid capital	871	733	733	733	733	
Total equity	5,143	4,328	4,364	4,154	4,258	
Total liabilities and equity	189,954	159,840	160,359	149,689	137,509	
Exchange rate	107,734	USD1 =	USD1 =	USD1 =	USD1 =	



Summary Financials and Key Ratios

	30 Jun 21	31 Dec 20	31 Dec 19	31 Dec 18
Ratios (annualised as appropriate)		·	·	
Profitability	<u>.</u>	·		
Operating profit/risk-weighted assets	3.9	2.8	1.9	3.8
Net interest income/average earning assets	0.3	0.3	0.3	0.3
Non-interest expense/gross revenue	16.7	28.8	23.7	20.5
Net income/average equity	8.7	5.2	3.9	8.0
Asset quality				
Impaired loans ratio	0.5	0.4	0.3	0.1
Growth in gross loans	0.3	0.8	3.8	-1.0
Loan loss allowances/impaired loans	51.1	53.0	66.6	82.5
Loan impairment charges/average gross loans	0.0	0.0	0.2	0.0
Capitalisation				
Common equity Tier 1 ratio	30.6	33.0	32.3	32.1
Tangible common equity/tangible assets	2.7	2.7	2.8	3.1
Basel leverage ratio	9.9	3.5	3.6	3.8
Net impaired loans/common equity Tier 1	4.9	4.6	2.5	0.3
Funding and liquidity				
Gross loans/customer deposits	1,474.0	1,592.3	1,586.9	1,469.3
Liquidity coverage ratio	138.0	133.0	158.0	175.0
Customer deposits/total non-equity funding	4.5	4.4	4.5	5.1
Net stable funding ratio	125.8	122.0	126.0	133.0
Source: Fitch Ratings, Fitch Solutions, BNG Bank N.V.				



Key Financial Metrics - Latest Developments

Strong Asset Quality

Impaired loans modestly increased to a still healthy level of about 0.5% of gross loans at end-1H21 from about 0.4% at end-2020 as two borrowers migrated into the Stage 3 bucket. We expect asset quality metrics to be resilient in the next 12 to 24 months supported by the bank's high-quality borrower base and moderate volume growth.

LICs are generally small and infrequent as the vast majority of loans are extended either to government bodies or to housing associations under the Dutch social housing fund guarantee, ultimately backed by the central government. In 1H21 BNG Bank released EUR7 million loan loss allowances (or 2bp of gross loans on an annualised basis) reflecting improved economic prospects compared to EUR16 million of LICs in 2020.

The securities portfolio is low risk and almost exclusively investment grade. It is mainly invested in highly-rated sovereign bonds, residential mortgage backed securities and covered bonds.

Low Interest Rates Continue to Affect Profitability

NII is the main driver of BNG Bank's revenue. The bank's net interest margin has been quite narrow at 30bp-40bp over the last five years, but stable. BNG Bank has an exceptionally low cost of funding due to its high rating and investors' trust in the bank's strong relationship and association with the state. Fitch believes the bank's business model would be barely viable otherwise.

BNG Bank's operating profit/RWAs ratio improved to 3.9% in 1H21, supported by the reversal of the loan loss allowances and higher net gains on securities. The low interest rates should continue pressuring the bank's revenue, although BNG Bank has managed to navigate the low rate environment well so far. We anticipate loan growth will pick up, driven by higher credit demand resulting from the government's new spending plan that includes speeding up infrastructure projects and boosting housing supply.

Operating expenses remained at a low level and the bank's cost-to-income ratio improved to 17% in 1H21 (from 29% in 2020). Operating efficiency is very strong due to its relatively low headcount and as the bank has no branches. However, we expect BNG Bank's cost base to increase driven by necessary IT investments and risk and compliance related hiring.

Sound Capitalisation, Improving Leverage

At end-1H21 BNG Bank's fully loaded common equity Tier 1 ratio was at a sound 30.6%, well above the internal 22% target. Fitch expects a limited effect from Basel III end-game proposals on BNG Bank's capital ratios because the bank uses the standardised approach. BNG Bank's reported leverage ratio materially improved to 9.9% at end-1H21 from 3.5% at end-2020, mainly the result of the exemption of promotional loans under the Capital Requirement Regulation and the temporary exemption of central bank reserves from total leverage exposure.

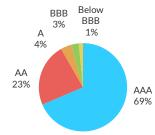
Reliant on Wholesale Funding, Low Refinancing Risk

Despite its high reliance on wholesale funding, BNG Bank has maintained a strong access to the capital markets through various credit cycles, most likely owing to its links to the state and consequently high ratings. The bank has a diverse investor base and actively issues internationally in various currencies (about 60% of the long-term debt issuance in 2020-2021 was denominated in euros). BNG Bank does not gather retail deposits or issue secured debt.

At end-1H21, liquid assets comprising cash and highly liquid securities (rated 'AAA' or 'AA') totalled EUR24.7 billion (about 15% of total assets) and the bank's prudent liquidity management mitigates its annual refinancing needs of EUR14-EUR15 billion. BNG Bank's liquidity is also sensitive to market movements as it may be required to post additional cash collateral on derivatives used to hedge market risk. The bank could use its entire solvency-free loan portfolio as collateral to obtain funding from the ECB, if needed.

Securities Portfolio

EUR16.4bn at end-1H21



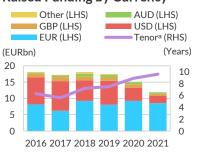
Source: Fitch Ratings, BNG Bank

Profitability Metrics



Source: Fitch Ratings, BNG Bank

Raised Funding by Currency



^a Weighted average Source: Fitch Ratings, BNG Bank



Environmental, Social and Governance Considerations

Fitch Ratings		BNG Bank N.V.							Ratir	Banks ngs Navigator
Credit-Relevant ESG Derivation	n								Overa	II ESG Scale
BNG Bank N.V. has 1 ESG rating drive BNG Bank N.V. has exp	posure to	services for underbanked and underserved communities: SME	and community development programs; financial literacy programs	key	driver	0	issu	es	5	
which, in combination with other factors, impacts the rating. BNOS Bank N.V. has exposure to compliance risks including fair lending practices, mis-selling, repossession/foreclosure practices, consumer data protection (data security) but this has very low impact on the rating. Governance is minimally relevant to the rating and is not currently a driver.			d	river	1		es	4		
			potential driver		5	issu	es	3		
				not a rating driver		3	issu	es	2	
						5	issu	es	1	
Environmental (E) General Issues	E Score	e Sector-Specific Issues	Reference	E:	Scale					
							Read This Pa			
GHG Emissions & Air Quality	1	n.a.	n.a.	5		Red (5) is	s most releva	int and gree	n (1) is least	
Energy Management	1	n.a.	n.a.	4		The Environmental (E), Social (S) and Go break out the individual components of the sox shows the aggregate E, S, or G score relevant across all markets with Sector-Speci			scale. The right-hand . General Issues are fic Issues unique to a	
Water & Wastewater Management	1	n.a.	n.a.	3		particular industry group. Scores are ass specific issue. These scores signify the of sector-specific issues to the issuing entity's of Reference box highlights the factor(s				edit-relevance of the erall credit rating. The within which the
Waste & Hazardous Materials Management; Ecological Impacts	1	na.	n.a.	2		corresponding ESG issues are captured in Fitch's credit analysis. The Credit-Relevant ESG Derivation table shows the overall ES score. This score signifies the credit relevance of combined E, and G issues to the entity's credit rating. The three columns to tell of the overall ESG score summarize the issuing entity's su component ESG scores. The box on the far left identifies some the main ESG issues that are drivers or potential drivers of issuing entity's credit rating (corresponding with scores of 3, 4 or				
Exposure to Environmental Impacts	2	Impact of extreme weather events on assets and/or operations and corresponding risk appetite & management;	Business Profile (incl. Management & governance); Risk Profile; Asset Quality	1						
		catastrophe risk; credit concentrations				and provid	ides a brief e	xplanation f	or the score.	
Social (S)										eveloped from Fitch's
General Issues	S Score	e Sector-Specific Issues	Reference	s	Scale					and Sector-Specific iblished by the United
Human Rights, Community Relations, Access & Affordability	4	Services for underbanked and underserved communities: SME and community development programs; financial literacy programs	Business Profile (incl. Management & governance); Risk Profile	5		Sustainab Sector re	bility Account	ing Standar	ds Board (SA definitions be	low refer to Sector as
Customer Welfare - Fair Messaging, Privacy & Data Security	3	Compliance risks including fair lending practices, mis-selling, repossession/foreclosure practices, consumer data protection (data security)	Operating Environment; Business Profile (incl. Management & governance); Risk Profile	4		displayed	I in the Secto	r Details bo	x on page 1	of the navigator.
Labor Relations & Practices	2	Impact of labor negotiations, including board/employee compensation and composition	Business Profile (incl. Management & governance)	3						
Employee Wellbeing	1	n.a.	n.a.	2						
Exposure to Social Impacts	2	Shift in social or consumer preferences as a result of an institution's social positions, or social and/or political disapproval of core banking practices	Business Profile (incl. Management & governance); Financial Profile	1						
Governance (G)				_			CRED	IT-RELEV	ANT ESG S	CALE
General Issues	G Score	e Sector-Specific Issues	Reference	G	Scale	How relevant are E		ant are E,	E, S and G issues to the credit rating?	
Management Strategy	3	Operational implementation of strategy	Business Profile (incl. Management & governance)	5		5	s	significant imp	pact on the rat lent to "higher	driver that has a ing on an individual relative importance
Governance Structure	3	Board independence and effectiveness; ownership concentration; protection of creditor/stakeholder rights; legal /compliance risks; business continuity, key person risk; related party transactions	Business Profile (incl. Management & governance); Earnings & Profitability, Capitalisation & Leverage	4		4	a fa	an impact on actors. Equiv	ating, not a key the rating in or alent to "mode ithin Navigator	rating driver but has ombination with other erate" relative
Group Structure	3	Organizational structure; appropriateness relative to business model; opacity; intra-group dynamics; ownership	Business Profile (incl. Management & governance)	3		3	i	or actively ma mpact on the	naged in a wa	either very low impact by that results in no Equivalent to "lower" avigator.
Financial Transparency	3	Quality and frequency of financial reporting and auditing processes	Business Profile (incl. Management & governance)	2		2		rrelevant to t sector.	he entity rating	but relevant to the
				1		1		rrelevant to to sector.	he entity rating	and irrelevant to the

BNG Bank scores '4[+]' Human Rights, Community Relations, Access & Affordability as the bank fulfils a critical role in financing housing associations at low cost and thus contributes at the implementation of the state's social policy to improve affordability for underserved communities to the Dutch housing market. This factor has a moderately positive impact on our assessment of a high likelihood of support from the Dutch state if needed, in conjunction with other factors.



The ratings above were solicited and assigned or maintained at the request of the rated entity/issuer or a related third party. Any exceptions follow below.

DISCLAIMER & DISCLOSURES

All Fitch Ratings (Fitch) credit ratings are subject to certain limitations and disclaimers. Please read these limitations and disclaimers by following this link: https://www.fitchratings.com/understandingcreditratings. In addition, the following https://www.fitchratings.com/rating-definitions-document details Fitch's rating definitions for each rating scale and rating categories, including definitions relating to default. Published ratings, criteria, and methodologies are available from this site at all times. Fitch's code of conduct, confidentiality, conflicts of interest, affiliate firewall, compliance, and other relevant policies and procedures are also available from the Code of Conduct section of this site. Directors and shareholders' relevant interests are available at https://www.fitchratings.com/site/regulatory. Fitch may have provided another permissible or ancillary service to the rated entity or its related third parties. Details of permissible or ancillary service(s) for which the lead analyst is based in an ESMA- or FCA-registered Fitch Ratings company (or branch of such a company) can be found on the entity summary page for this issuer on the Fitch Ratings website.

In issuing and maintaining its ratings and in making other reports (including forecast information), Fitch relies on factual information it receives from issuers and underwriters and from other sources Fitch believes to be credible. Fitch conducts a reasonable investigation of the factual information relied upon by it in accordance with its ratings methodology, and obtains reasonable verification of that information from independent sources, to the extent such sources are available for a given security or in a given jurisdiction. The manner of Fitch's factual investigation and the scope of the third-party verification it obtains will vary depending on the nature of the rated security and its issuer, the requirements and practices in the jurisdiction in which the rated security is offered and sold and/or the issuer is located, the availability and nature of relevant public information, access to the management of the issuer and its advisers, the availability of pre-existing third-party verifications such as audit reports, agreed-upon procedures letters, appraisals, actuarial reports, engineering reports, legal opinions and other reports provided by third parties, the availability of independent and competent third-party verification sources with respect to the particular security or in the particular jurisdiction of the issuer, and a variety of other factors. Users of Fitch's ratings and reports should understand that neither an enhanced factual investigation nor any third-party verification can ensure that all of the information Fitch relies on in connection with a rating or a report will be accurate and complete. Ultimately, the issuer and its advisers are responsible for the accuracy of the information hey provide to Fitch and to the market in offering documents and other reports. In issuing its ratings and its reports, Fitch must rely on the work of experts, including independent auditors with respect to financial statements and attorneys with respect to legal and tax matters. Further, ratings and forecasts

The information in this report is provided "as is" without any representation or warranty of any kind, and Fitch does not represent or warrant that the report or any of its contents will meet any of the requirements of a recipient of the report. A Fitch rating is an opinion as to the creditworthiness of a security. This opinion and reports made by Fitch are based on established criteria and methodologies that Fitch is continuously evaluating and updating. Therefore, ratings and reports are the collective work product of Fitch and no individual, or group of individuals, is solely responsible for a rating or a report. The rating does not address the risk of loss due to risks other than credit risk, unless such risk is specifically mentioned. Fitch is not engaged in the offer or sale of any security. All Fitch reports have shared authorship. Individuals identified in a Fitch report were involved in, but are not solely responsible for, the opinions stated therein. The individuals are named for contact purposes only. A report providing a Fitch rating is neither a prospectus nor a substitute for the information assembled, verified and presented to investors by the issuer and its agents in connection with the sale of the securities. Ratings may be changed or withdrawn at any time for any reason in the sole discretion of Fitch. Fitch does not provide investment advice of any sort. Ratings are not a recommendation to buy, sell, or nold any security. Ratings do not comment on the adequacy of market price, the suitability of any security for a particular investor, or the tax-exempt nature or taxability of payments made in respect to any security. Fitch receives fees from issuers, insurers, guarantors, other obligors, and underwriters for rating securities. Such fees generally vary from US\$1,000 to US\$750,000 (or the applicable currency equivalent) per issue. In certain cases, Fitch will rate all or a number of issues issued by a particular issuer, or insured or guaranteed by a particular insurer or guarantor, for a single

For Australia, New Zealand, Taiwan and South Korea only: Fitch Australia Pty Ltd holds an Australian financial services license (AFS license no. 337123) which authorizes it to provide credit ratings to wholesale clients only. Credit ratings information published by Fitch is not intended to be used by persons who are retail clients within the meaning of the Corporations Act 2001.

Fitch Ratings, Inc. is registered with the U.S. Securities and Exchange Commission as a Nationally Recognized Statistical Rating Organization (the "NRSRO"). While certain of the NRSRO's credit rating subsidiaries are listed on Item 3 of Form NRSRO and as such are authorized to issue credit ratings on behalf of the NRSRO (see https://www.fitchratings.com/site/regulatory), other credit rating subsidiaries are not listed on Form NRSRO (the "non-NRSROS") and therefore credit ratings issued by those subsidiaries are not issued on behalf of the NRSRO. However, non-NRSRO personnel may participate in determining credit ratings issued by or on behalf of the NRSRO.

Copyright © 2022 by Fitch Ratings, Inc., Fitch Ratings Ltd. and its subsidiaries. 33 Whitehall Street, NY, NY 10004. Telephone: 1-800-753-4824, (212) 908-0500. Fax: (212) 480-4435. Reproduction or retransmission in whole or in part is prohibited except by permission. All rights reserved.